# Quality for all.

The Kalmar TL2 Essential Terminal Tractor.

**CAKALMAR** 

199

Kalmar Essential Range

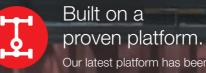


# **Built from** experience.

The Kalmar Essential Terminal Tractors give you everything you expect from Kalmar - a quality build with high availability and excellent productivity for a very competitive price.

9

Kalmar Essential Terminal Tractors have been built on the accumulated knowledge and experience of manufacturing over 70,000 terminal tractors globally. You will benefit from a robust and reliable terminal tractor that will continually perform at optimal levels while substantially reducing your fuel consumption. Built for you, built to last.



11

Our latest platform has been tested and proven in the field with over 10,000 machines already in operation

## With a bolted chassis.

The Essentail Terminal Tractor has a bolted rigid chassis that can easily be repaired and maintained, it is also less likely to suffer from cracking than a traditional welded frame.

The world's leading supplier of terminal tractors.

## Built to last.

Kalmar only uses quality materials and parts in all its machines, which gives you a highly reliable machine that will take less time and effort to maintain and service.

### Built to save money.

With up to a 15% reduction in fuel consumption due to smart programming and longer maintenance intervals - you will benefit from lower fuel costs, carbon emissions and higher levels of machine availability.

With over 70,000 terminal tractors built globally, Kalmar knows how important it is to be where you are. Our global support network are always close by and are there to support your business for the long run.

## **Built on a tested and** proven platform.

Already in operation across Asia Pacific, our Essential TL2 Terminal Tractor is built on the same tested and proven platform, making it ready to take on any task. There are many additional benefits to a tested and proven machine:

Proven chassis design: you get a highly stable and robust bolted chassis design, which is easier to maintain, repair or change than a welded chassis.

Common electrical systems: uses standardised error codes for fast and easy trouble shooting.

A standardised driver control panel: all machines have the same operator controls and interface, making it easier to move from one type of machine to another.

More options and features: you have a wider range of options and features to choose from.

9



### More choice.

Essential Terminal Tractor delivered with either left or right hand drive to comply with local standards

You can also choose from:





different front axles with capacities from 5500kg to 11250kg.



and the second second

different fifth wheels, with 32T - 36T capacity.

## Built to save you time and money.

#### Reduce fuel consumption by up to 15%.

Smart programming combined with our highly efficient driveline can reduce your overall fuel consumption by up to 15%. Saving you money and rmaking your new terminal more eco-efficient as it will produce less emissions.

#### Less moving parts.

With Kalmar Essential Terminal Tractor's hydraulics system you will have less moving parts to service and maintain over mechanical alternatives, saving you even more time.

#### Easier and faster to service.

With an easy lift cabin and all service points accessible from the ground, servicing will be safer and quicker.

#### Long service intervals.

With industry leading service intervals your terminal tractor will spend less time being serviced and more time operating in your yard.



## **Built for comfort.**

Our new Essential Terminal Tractor cabin has been specially designed to keep your drivers comfortable and safe even in the harshest conditions.



With an advanced climate control system fitted, your drivers can operate safely and comfortably in temperatures from -20c to 45c+.



Our ergonomically designed cabins come with adjustable steering wheel, seat and controls so they can be set to match your driver's preferences.



The TL2 features non-slip access surfaces and hand rails for easy and safe access to the cabin and rear platform.



Our new cabin has improved visibility both forwards and to the rear platform, so your driver can operate safely at all times.

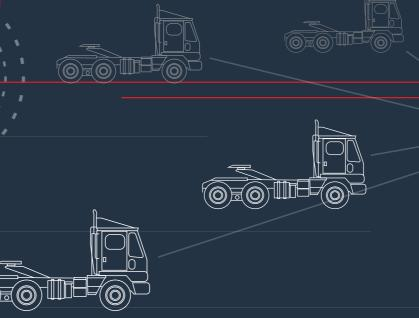


### Options.

There are numerous options that you can choose from for your new terminal tractor, depending on your specific operational needs:

- LHD cabin
- Front shock absorbers
- 300L fuel tank
- Fire extinguisher
- Special colors on cabin and/or chassis
- Extended front bumper 6"
- Trailer stops
- Air horn
- LED headlights

## Kalmar Lifetime Services.



# Optimise your terminal tractor with Kalmar Insight.

## Making sure your business never stops.

We offer four different types of service and maintenance contracts. Each is designed to help you improve your operational efficiency, drive productivity and secure financial predictability. Each contract type includes a set of standardised service modules to meet your business needs.

#### The four flexible types of service contracts.

#### Kalmar Support Care

We support your maintenance processes on demand.

- Availability of competent people with the right tools and parts
- Provides additional skills to existing maintenance organisation.

maintenance tasks proactively.

- people with the right tools and parts
- predictability
- to customer
- Improved availability of machines.

Kalmar Complete Care We meet your complete

maintenance requirements. • Predictive maintenance

- planning • Low operational risk to customer
- Reduced equipment downtime
- Reduced total cost of operation
- Increased operational predictability.

Kalmar Essential Care We perform your agreed

- Availability of competent
- Higher degree of financial
- Reduced operational risk

Kalmar Optimal Care We optimise your business performance.

- Guaranteed availability
- Reduced tied-in capital
- Improved business performance
- Increased peace of mind.

## Kalmar Genuine Parts. when the right part matters.

When something needs to be replaced you need a quality part that meets your exact needs - urgently. Kalmar Genuine Parts offers a rapid delivery service for over 50,000 premium-quality genuine parts to anywhere in the world, with installation support if needed. You can now order parts on-line 24/7 at Kalmar MyParts, contact your local support team to register.

## Kalmar Parts Care.

You may also want to consider outsourcing all or part of your spare parts management and inventory control. Kalmar Parts Care makes sure that critical spare parts are always on hand so your equipment downtime is kept to a minimum. Each Kalmar Parts Care plan is based on your operational needs, so talk to us today and see how we can improve your parts availability while reducing your inventory costs.

## Improve your equipments' performance.

Kalmar Insight is a performance management tool for cargo and material handling, which gives you a valuable and easy to use overview of your daily operations based on equipment status and performance. Making it quicker for you to take action on relevant information that will help you to improve your operations, your equipment's performance and your business.



Access on mobile, tablet or traditional screen.

Kalmar Insight\* comes fitted in all new Kalmar machines and can be retrofitted to existing Kalmar machines or those built by other manufacturers.

### Parts when you need them.

## Flexible financing.

You may choose to buy your new terminal tractor outright or consider a Kalmar financing package. We offer a range of packages that give you the financial predictability you need and the option to upgrade your equipment after a fixed period. Our financing packages let you focus on your core operations, while we maintain and service your equipment. Kalmar can also help with trading in your old machine.



## Kalmar Training Centre.

For your team to get the most out of their new terminal tractor, the Kalmar Training Centre offers a range of courses for both your technicians and operators. Operators will be shown how to optimise their dayto-day operational performance and what needs to be checked daily on the machine before operations begin. Technicians will be given the knowledge needed to keep your new machine in top condition. Courses are a mix of theory and hands-on experience and can be held at Kalmar or at your site.

## **Built for you.**

## The Kalmar Essential Terminal Tractor.

Built to meet your requirements, the Kalmar Essential Terminal Tractor will exceed your expectations.

#### **Dimensions**


11111111111

			Trailer clearance		
Wheelbase	Overall Length	Fixed fifth wheel	Boom up	Boom down	
			430mm lift		
2946 mm	4760 mm	2117 mm	2020 mm	2123 mm	
3200 mm	4900 mm	2371mm	2273 mm	2377 mm	

	Down Height			Ground
Tyre size	Rigid Axle	Air suspension W/lowering	Cab Height	Clearance
11R22.5	1260 mm	N/A	3211 mm	170 mm
280/75R22.5	1194 mm	N/A	3190 mm	149 mm

**Transmissions** 

Transmission Allison 3000 series Allison 3500 series



### Power trains

## Engine model

Standard - Cummins QSB6.7 220 HP / 164kW Tier 3 / EU Option - Cummins QSB6.7 173 HP / 129kW Tier 3 / EU St

#### Front axle options

#### Axle

Hande front axle 5.5t with 400x150 Brakes, 335 mm with Automatic Slack Adjusters

Hande front axle 7.5t with 410x160 Brakes, 335 mm and Automatic Slack Adjusters

Kalmar FA 11 front axle 11.25t with 410x160 Brakes, 335m Automatic Slack Adjusters

### **Rear axle options**

#### Axle

Hande with 11.98 ratio 32000 KG @ 25 km\h with Automat Slack Adjusters

Kalmar RA38 rear axle 38000 KG @ 25 km/h and Automatic

### Load carrying devices

Product	Lift height	Capacity
Stationary 5th wheel	N/A	
Port package	430mm	28t

	Rated kW @ rpm	Rated torque @ rpm
J Stage 3A	164 kW @ 2200 rpm	949 Nm @1500 rpm
Stage 3A	129 kW @ 2200 rpm	800 Nm @1400 rpm

	Capacity @ speed	Hub
	5500 KG @ 25 km/h	335mm
	7500 KG @ 25 km/h	335mm
nm and	11250 KG @ 20 km/h	335mm

	Ratio	Capacity @ speed
tic or Manual	11.98	32000 KG @ 25 km/h
tic Slack Adjusters	12.20 14.60	38000 KG @ 20 km/h

Fifth wheels		
Product	Capacity	
Holland FW 35TT	32000 KG	
Holland FW 0E70	32000 KG	
Holland FW FW3510	36000 KG	



Published by Kalmar, part of Cargotec. Copyright © Cargotec 2018. All rights reserved. No part of this publication may be copied or reproduced without permission of the copyright owner. The content of this document is provided "as is", without warranties of any kind with regards to its accuracy or reliability and excluding all implied warranties. We reserve the rights to make changes to any of the items described in this document without prior notice. The content of each service and availability of particular services may vary.

www.kalmarglobal.com